

# **Web Products**

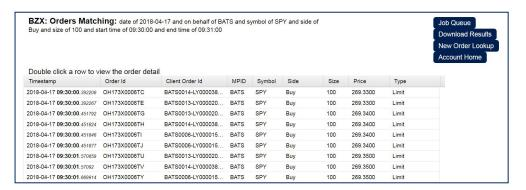
## Online Member Portal Features

U.S. Equities and Options

Cboe is committed to developing the best online data and tools to make doing business with Cboe easy. For straightforward order look-up capabilities, port monitoring, price improvement data, trading statistics and market share information, Cboe offers the Customer Web Portal — a comprehensive suite of value-added tools designed specifically to give customers easy, online access to the information they need. Below is an overview of our Customer Web Portal features.

#### **Order Lookup**

When Cboe customers need to access their order information, they can quickly search for and generate specific order status and detailed execution information. Results can be sorted by a variety of fields.



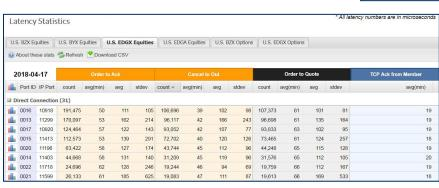
MPID	Symbol	Volume ∇	Added	Ext Add	Removed	Routed	Position	Buy Vol	Sell Vol
	Total:	461,639	180,165	0	281,474	0	6,145	233,892	227,747
1	EEM	115,927	0	0	115,927	0	58,937	87,432	28,495
2	AMLP	34,700	34,700	0	0	0	-34,700	0	34,700
3	JNK	23,490	23,490	0	0	0	-23,490	0	23,490
4	SLV	19,348	0	0	19,348	0	19,348	19,348	0
5	FXI	15,184	0	0	15,184	0	15,184	15,184	0
6	VWO	13,800	12,000	0	1,800	0	-3,600	5,100	8,700
7	DBC	11,401	11,401	0	0	0	-11,401	0	11,401
8	TVIX	9,500	4,900	0	4,600	0	-9,500	0	9,500
9	XLE	7,398	0	0	7,398	0	6,998	7,198	200
10	RSX	7,149	0	0	7,149	0	7,149	7,149	0
11	HYG	7,001	6,901	0	100	0	-7,001	0	7,001
12	IEMG	6,600	6,200	0	400	0	-6,600	0	6,600

#### **Current Activity**

Cboe offers the Current Activity tool, which shows customers their daily trading activity. The tool provides an instant snapshot of symbols, total volume, added/removed volume, routed volume, positions and buy/sell volume. Customers can download data to save as needed.

#### **Statistics & Ranking**

For customers who need a straightforward method to track their firm's volume and order efficiency on a Cboe market, Cboe has created a ranking tool that provides the firm's overall ranking, ranking by tape, shares added or removed, and total number of trades. Customers can search by date and download to save. Available for any day with more than a minimum amount of volume executed.



# Tape B 11666185 51.7% Tape B

#### **Real-Time Latency Monitoring**

This service allows customers to analyze order efficiency and address issues immediately by monitoring order latency in real-time via a dashboard. Customers also receive overall Cboe latency statistics, so they know how they compare to average speeds.



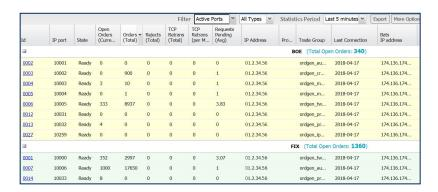
# Web Products

## Online Member Portal Features

Page 2 U.S. Equities and Options

#### **Ports Dashboard**

The Cboe Ports Dashboard provides real-time port information that can help customers maximize their trading activity on the Cboe markets and improve operational efficiency. Using the dashboard, customers can track how much traffic each port receives, the provider of the port, the IP addresses and other port details, all in real-time.



#### **Trade Data**

The Trade Data tool in the Customer Web Portal allows customers to download trade data for the current day and up to the five previous days. This dynamic data can be downloaded in CSV format and can be scheduled for automated download.

#### **Additional Customer-Specific Data**

In addition to the tools highlighted above, Cboe customers have access to a wealth of their firm's trading data available in the Customer Web Portal. To request login credentials to access your firm's information, contact the Cboe Trade Desk.

**General** 913.815.7000 Cboe.com

Cboe.com

Sales 212.378.8560 sales@Cboe.com **Trade Desk** 913.815.7001 tradedesk@Cboe.com



