

We believe the most compelling way to compound clients' wealth is by utilising multiple return sources to deliver superior risk-adjusted investment outcomes

- Long-term compounding of investor wealth •
- Multiple sources of return •
- Quarterly distributions
- Risk focused investment mindset



The investment process behind the Talaria Global Equity Fund takes a high conviction, value biased approach to construct a portfolio of high quality, large cap companies from around the globe. Our unique investment methodology harnesses the benefits of consistent income generation and capital appreciation to grow investors' real wealth.

Performance as at 31 January 2022¹

	1 Month	3 Months	6 Months	1 Year	3 Years (pa)	5 Years (pa)	7 Years (pa)	10 Years (pa)	Since Inception (pa) ²
Total Return	4.08	8.78	9.05	24.88	10.99	9.49	7. 94	11.39	7.24
Income ³	0.00	1.59	3.19	8.02	8.36	8.31	8.33	9.19	7.39
Growth	4.08	7.19	5.86	16.85	2.63	1.18	-0.40	2.20	-0.14
Avg. Market Exposure ⁵	55%	59%	59%	56%	55%	58%	59%	60%	61%

Fund Returns are calculated after fees and expenses and assume the reinvestment of distributions 2 Inception date for performance calculation is 18 August 2008

3 Income includes realised capital gains 4 Past performance is not a reliable indicator of future performance

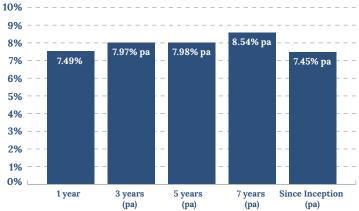
5 Average Market Exposure calculated on delta-adjusted exposure of underlying portfolio. Since inception market exposure is calculated from September 2008

Growth of \$10,000 Since Inception⁶



reinvestment of distributions Past performance is not a reliable indicator of future performance

Annual Distributions⁷



7 Illustrates Distribution Returns for the Talaria Global Equity Fund (Managed Fund) Units for the financial year ending 30 June 2021. Inception date is 18 August 2008.

Talaria Asset Management 330 Collins Street Melbourne, VIC, Australia 3000 talariacapital.com.au

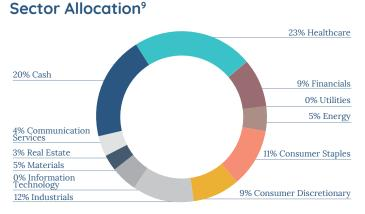
Contact Duncan Knight | Director - Sales +61 438 536 980 dknight@talariacapital.com.au



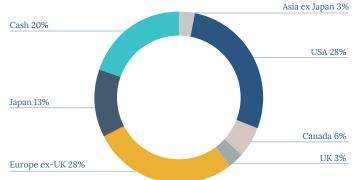
Top 10 Holdings⁸

Company Name	Holding	Country	Sector	Description		
Johnson & Johnson	6.1%	USA	Health Care	Pharmaceutical, medical devices and consumer health products company		
McKesson	5.0%	USA	Healthcare	Largest pharmaceutical distributor in North America		
Novartis	4.8%	Switzerland	Pharmaceuticals	One of the world's largest pharmaceutical companies.		
Sanofi	4.4%	France	Healthcare	Top 5 pharmaceutical firm with leading positions in diabetes and rare diseases		
Mitsubishi Electric	4.3%	Japan	Industrials	One of Japan's largest industrial conglomerates		
Omnicom	4.2%	USA	Communication Services	Global advertising and marketing services		
Sodexo	4.2%	France	Consumer Discretionary	A multinational food services and facilities management company		
Randstad	4.0%	Netherlands	Industrials	One of the world's largest human resource consulting firms		
Secom	4.0%	Japan	Industrials	Japan's largest protective and electronic security solutions provider		
Wheaton Precious Metals	3.5%	USA	Materials	Large precious metals streaming company		

8 Weightings include option positions held and cash backing put options. It assumes that put options will be exercised. Should the put option not be exercised the cash will revert to the unencumbered cash portfolio or may be used to cover further put options.



Regional Allocation¹⁰



9.10 Weightings include option positions held and cash backing put options It assumes that put options will be exercised. Should the put option not be exercised the cash will revert to the unencumbered cash portfolio or may be used to cover further put options

Fund Snapshot

APIR Code	AUS0035AU	Inception Date	18 August 2008
Management Fee	agement Fee 1.16% p.a. of the net asset value of the Fund plus Recoverable Expenses		Daily
Descuently Survey	Estimated to be 0.12% of net asset value	Exit Price	\$4.9044 (31 January 2022)
Recoverable Expenses	of the Fund each Financial Year	Buy / Sell Spread	0.20% / 0.20%
	AMP North, Asgard, Ausmaq,	Distributions	Quarterly
Major Platform Availability	BT Wrap/Panorama, CFS Firstwrap, Escala, Evans & Partners, Freedom of Choice, Hub24, IOOF, Linear, Macquarie, Morgan Stanley, Netwealth, Powerwrap, Praemium, Xplore Wealth	Minimum Investment	\$5,000

Important Information

Units in the Talaria Global Equity Fund (Managed Fund) (the Fund) are issued by Australian Unity Funds Management Limited ABN 60 071 497 115, AFS Licence No. 234454. Talaria Asset Management Pty Ltd ABN 67 130 534 342, AFS Licence No. 333732 is the investment manager and distributor of the Fund. References to "we" means Talaria Asset Management Pty Ltd, the investment manager. The information in this document is general information only and is not based on the objectives, financial situation or needs of any particular investor. In deciding whether to acquire, hold or dispose of the product you should obtain a copy of the Product Disclosure Statement (PDS) for the Fund and consider whether the product is appropriate for you. A copy of the PDS is available at australianunity.com.au/wealth or by calling Australian Unity Wealth Investor Services team on 13 29 39. Investment decisions should not be made upon the basis of the Fund's past performance or distribution rate, or any ratings given by a rating agency, since each of these can vary. In addition, ratings need to be understood in the context of the full report issued by the rating agency itself. The information provided in the document is current at the time of publication.



